# Bathrooms by (\*) selfsure making homes fit for ageing





Installing a modern walk in shower or wet room is a great way to add appeal to your home, as well as creating a safe, easy way to help you keep clean and healthy now and in the future.

Our plumbing teams are employed by SelfSure and have many years' experience fitting specialist bathrooms, therefore I am confident you will be highly delighted with the finished product. The quality is in the detail and our plumbing teams always work to a very high standard.

We're sure you're going to love the bathrooms featured in this brochure, however there are more choices available if you require a wider range to choose from.

We like to keep things simple, uncomplicated and transparent, supported by outstanding Customer Service, a dedicated Personal Advisor and a quality. after care service.

The majority of our Customers say, "I wish I'd have done this years ago!" Let me encourage you to take action, so you too can benefit from our bathrooms in the very near future.

(selfsure) your pro-active approach to lifestyle change



SelfSure is a member of the BHTA and subscribe to the only industry recognised code of conduct. What this means is you will always receive a warm welcome, a professional service and reassurance that you are dealing with a well-established, ethical company which always puts the Customer first.

We reserve the right to vary or alter any of the designs, specifications, and packaging of the products described in our sales literature if circumstances so require. In the event that any fundamental variation or alteration does take place we shall inform the customer at the earliest opportunity.

## Contents

- 04 8 Easy Steps to a Bathroom that's right for you
- 05 Wetroom V Easy Access V Walk in Bath
- **06** Wet Room Designs
- 07 Easy Access Shower Designs
- 08 Walk in Bath Designs
- 13 Wall Panel Designs
- 14 Non-Slip Flooring Designs
- 16 Shower Choices
- 18 Basins, Taps and **Toilet Designs**
- 20 Bathroom Furniture
- 21 Bathroom Accessories
- 22 Our Work
- **24** Warranty
- 25 Work Schedule
- **26** Frequently Asked Questions
- 27 Other Products and Services Beds, Stairlifts, Scooters, Powerchair, Chairs. Walk in Baths

# Before you buy...

Firstly we strongly recommend that you choose a bathroom that will be suitable for your needs now but also in the future. We call this "Future Proofing" any products that you purchase.

### Ask yourself the following questions:

Do I want to stay in my own home? Would the bathroom be suitable as I get older?

Would the bathroom be suitable if I had a change in circumstances such as a change in mobility, ailments, dexterity and so on?

Do I want to create a safer environment to live in with less risk of tripping or falling?

Do I want products that are simple and easy to use?

Do I want products that are easier to keep clean?

These are just a few examples of the questions you need to ask yourself. Try and be as clear as possible and make a list of your requirements before buying a product. Obviously we are more than happy to help you achieve this.

#### Are all products the same?

Unfortunately not! The industry is very competitive and as a result some companies buy their products as cheaply as possible. Therefore if you get a quote that seems too good to be true then it probably is!

### A quality nationwide service

At SelfSure, where possible we buy British made products and only buy our products from well-established manufacturers and suppliers who provide quality products. worthwhile warranties and a great aftercare service on a nationwide basis.



Walk in Bath

### 8 Easy Steps to

# a Bathroom that's right for you...



Page 08/09

Page 10/11

Page 12/13



Wetroom V Easy Access V Walk in Bath

**Easy Access Shower** 

1. Decide if you want a Wetroom or Easy Access Shower Page 05

2. Choose which design you would prefer Page 06/07

3. Choose your easy clean wall panels

4. Choose your non-slip flooring

5. Choose your shower design

6. Choose your basin, taps and toilet designs

7. Choose your bathroom furniture

8. Choose your bathroom accessories

It really is that simple!...

Page 14/15

Page 16

Page 17

### Main advantages of a Wetroom

Reduces the risk of tripping or falling

Should you choose a

Wetroom

- Creates a full level access showering solution
- A wet room is super-stylish and perfect for creating a contemporary look
- Great for small bathrooms removing the bath creates much more space
- Wet rooms are, in general, easier to clean. There's no need for a shower screen or tray to worry about and if you go for a wall-hung sink and toilet, it's easier still
- If it's done properly, your floor is better protected than it would be in a standard bathroom

### Main advantages of an Easy Access Shower

- Reduces the risk of tripping or falling
- Easy access with either a full level access, surface mounted (step up) or step in showering solutions
- A low access shower is stylish and perfect for creating a contemporary look
- Easier to clean than a normal bathroom
- Great choice of design

#### Main advantages of an Walk in Bath

- Safe and easy to get in and out of the bath
- Full soak to ease aches and pains
- Wide range of designs to choose from
- Quick Installation
- Long term bathing solution


4 (selfsure

# Wetroom Design

## Choose your

# Easy Access Shower Design











√ Tick to choose

# Walk in Bath - Full Length Baths







√ Tick to choose

#### **Dimensions and capacity:**

• 1500mm / 1675mm length options Length 1500mm / 1675mm Unobtrusive styling (plus 15mm for each end panel)

> Width 700mm

555mm Height

210 / 220 litres

 Guaranteed lifetime leak-free seal Capacity Left or right-hand hinged

#### **Features**

Modern, stylish design

BioCote antimicrobial technology

Low-level access

• 1500mm or 1675mm options

• Guaranteed lifetime leak-free seal

Removable, powered seat

Battery backup facility

· Left or right-hand hinged door

Contoured soft or hard seat options

√ Tick to choose

#### **Dimensions and capacity**

1500mm / 1675mm Length (plus 15mm for each end panel)

 Width 700mm

 Height 555mm 210 / 220 litres Capacity

 Left or right-hand hinged door Suitable for the whole family

• Modern, stylish design

BioCote antimicrobial technology

• Lifetime guaranteed, leak-free seal

Contoured soft and hard seat options

Low-level access

P-Shape design

**Features** 

Generous showering space

 Rounded glass door with the option to upgrade to rounded glass shower screen

√ Tick to choose

• 1500mm and 1700mm lengths Battery backup facility

Removable powered seat lift

### **Dimensions and capacity**

1500mm / 1700mm Lenath

 Width 1000mm 565mm Height (excluding upper shower screen)

 Capacity 290 / 328 litres

#### **Features**

Modern, stylish design

BioCote antimicrobial technology

Low-level access

Powered reclining seat

Conveniently located clicker waste

Wide entry glass door

Easy to use remote

√ Tick to choose

**Dimensions and capacity** 

1700mm Length Width 750mm

590mm Height

285 litres Capacity

Wide range of optional extras: Air spa, Autofill, Bristan taps, Chromotherapy, Wireless sound system and Shower screen

Low-level access

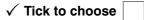
**Features** 

BioCote antimicrobial technology

Lift off doors with safety hinges

# Walk in Bath - Maxi-sized Baths





- Great blend of breadth and legroom Tapered, easy-access door
- Internal locking mechanism
- BioCote antimicrobial technology
- Slip-resistant seat and base
- Guaranteed lifetime leak-free seal
- Left or right-hand hinged doors

#### **Dimensions and capacity**

Capacity

 Length 1315mm

310 litres

- 765mm Width BioCote antimicrobial technology Height 1015mm
  - Slip-resistant seat and base
  - Guaranteed lifetime leak-free seal
  - Wide door access

**Features** 

Texas

- Simple external locking
- Left or right hinged

### **Dimensions and capacity**

- Perfect for the larger bather
  - Width 835mm
  - 990mm Height
  - 541 litres

### √ Tick to choose

- Length 1365mm
- Capacity

- Length 1245mm
- Width 660mm
- Height 950mm
- Capacity 246 litres

#### √ Tick to choose

- BioCote antimicrobial technology
- Modern and elegant styling
- Low-level access

Choose your

Georgia

- Slip-resistant seat and base
- Guaranteed lifetime leak-free seal
- Inward opening side access
- · Left or right-hand hinged doors

### **Dimensions and capacity**

#### **Features**

Walk in Bath - Mid-sized Baths

Haven

- BioCote antimicrobial technology
- Modern and elegant styling
- Slip-resistant seat and base
- Guaranteed lifetime leak-free seal
- Inward opening side access
- Low-level access

#### **Dimensions and capacity**

1270mm Length • Width 760mm Height 975mm Capacity 340 litres



√ Tick to choose

### **Features**

- BioCote antimicrobial technology
- Broad and deep for extra comfort
- Clean lines, modern styling
- Low-level entry

√ Tick to choose

- Slip-resistant seat and base
- Guaranteed lifetime leak-free seal
- Inward opening side access

#### **Dimensions and capacity**

 Length 1195mm 715mm Width 1015mm Height 300 litres Capacity

# Walk in Bath - Compact Baths





√ Tick to choose

- BioCote antimicrobial technology
- Elegant, unobtrusive design
- Low-level access
- Slip-resistant seat and base
- Guaranteed lifetime leak-free seal
- Push-button door lock
- Inward opening door with front entry

#### **Dimensions and capacity**

- Length Width
- 980mm 660mm

242 litres

- Height 930mm
- Capacity

#### **Features**

- BioCote antimicrobial technology
- Water-saving Design
- Low-level access
- Slip-resistant seat and base
- Guaranteed lifetime leak-free seal
- External locking with easy operation
- · Left or right-hand hinged doors

#### **Dimensions and capacity**


- 950mm Length
- Width 660mm

√ Tick to choose


- Height 930mm
- 184 litres Capacity

## Choose your

# Easy-Clean Wall Panel Design



# Slip-resistant Flooring - Shower Room



## Choose your

# Slip-resistant Flooring - Wet Room



# Valve Shower Design





**Arka Care Shower** 



**Arka Thermostatic Mixer Shower** 



√ Tick to choose

√ Tick to choose

√ Tick to choose

With a minimalistic and angular design the Tetra Square shower is supplied with a hand-held showerhead and adjustable height to offer even more ease and relaxation whilst showering.

#### **Features**

- Adjustable fixed head on ball joint for comfortable showering
- · Handheld showerhead with adjustable slide holder
- Chrome finish
- Square thermostatic mixing valve
- 3 vear warrantv

#### **Features**

- Easy to operate paddle levers
- Separate temperature and flow controls for easier use
- Push button height adjustment
- 5 spray patterns for maximum comfort
- Rail acts as a grab rail for persons upto 150kg
- Thermostatic control
- Available in chrome
- 3 year warranty

#### **Features**

- Easy to operate paddle levers
- Separate temperature and flow controls for easier use
- 3 spray patterns
- Thermostatic control
- Available in chrome
- 3 year warranty

## Choose your

# Electric Shower Design

Mira Sport Electric Shower



Tritan T80 Electric Shower



I-Care Electric Shower



√ Tick to choose

One of the best-selling electric showers in the UK.

- Clearscale<sup>™</sup> can reduce limescale build up by half for better performance and longer life
- Opti-flo<sup>™</sup> delivers up to 50% more water flow in the summer than ordinary electric showers
- Available in white and chrome
- 3 spray patterns
- 2 years helpline and fast home service



√ Tick to choose

The perfect temperature all day, every day. Bringing you safe showering and durability by using Dura-Flow™ heater technology to reduce scale build up.

#### **Features**

- Reduces scale build up by up to 80%
- Thermostatic control constantly regulates the temperature of water
- 2 year warranty
- · Available in white and chrome
- Easy to use controls



√ Tick to choose

#### **Features**

- Easy push button controls
- Raised + and symbols for temperature and flow
- Audible temperature and flow indicators
- Rail acts as a grab rail for persons upto 150kg
- Thermostatic control
- Phased/auto shutdown
- Available in silver or white
- 3 Year Warranty



16 (selfsure

# Basin



√ Tick to choose

#### **Features**

- No corners for safety
- Single or double taps available
- Semi or full height pedestal available Lifetime guarantee
- 450, 500 or 550mm widths
- 365, 395 or 430mm depths

#### **Close Access**



√ Tick to choose

#### **Features**

- Ideal for perching stool, walking Frame, wheelchair users
- Semi or full height pedestal available
- 600mm or 460mm widths





#### **Features**

- Single tap hole
- 560mm or 600mm widths

## Choose your



√ Tick to choose

With clear hot and cold

markings and a stylish,

perfect expression of

practical design, it's the

commitment to both form

**Features** 

and function.

5 year warranty



√ Tick to choose

### **Features**

- 10 year warranty
- Chrome plated solid brass • Minimum 0.5 bar water pressure, 1 bar recommended for best performance

### **Features**

Premium solid brass layered in chrome, ensuring a super strong finish for protection from corrosion and resistance against rust.

√ Tick to choose

- 10 year warranty
- · Reflective mirror chrome



√ Tick to choose

#### **Features**

- 10 year guarantee
- Chrome plated solid brass
- Mirror finish
- Latest ceramic disc technology

## Choose your

# Toilet Design



**Comfort Height** 

√ Tick to choose





### √ Tick to choose

### √ Tick to choose

#### **Features**

Rounded edges and corners for safety

√ Tick to choose

- Lifetime guarantee against manufacturer's defects in ceramics
- Height 400mm

#### **Features**

- · Contemporary styling with fully in-line cistern tank
- Comfort height 480mm with seat
- Soft close
- Push button dual flush

#### **Features**

- Height adjustable from 400mm to 600mm
- Rounded design
- Soft close

#### **Features**

- Manufactured from white Vitreous China
- Height with toilet seat is 480mm

# Furniture



**Design 1 Toilet** 

√ Tick to choose

√ Tick to choose

**Design 2 Basin** 

√ Tick to choose |



**Design 2 Toilet** 

√ Tick to choose

**Truffle** 



**Design 3 Toilet** 

√ Tick to choose

√ Tick to choose

√ Tick to choose

Design 3 Basin

### Choose your

## Bathroom Accessories



√ Tick to choose 300mm or 500mm widths



Various options available



√ Tick to choose Comes with humidistat



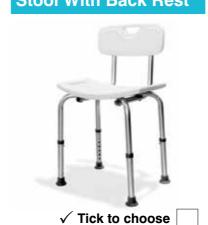
√ Tick to choose 40mm straight ramp for use with Braddan trays

### Shower Seat Foldable




√ Tick to choose Various options available

### Free Standing Shower **Stool With Back Rest**



Various options available

### **Waste Pump**



√ Tick to choose Comes with humidistat

## Led Bathroom



√ Tick to choose

- Life length: 30,000 hours
- 330mm in diameter
- White or Chrome

#### **Features**

- Three stage thermostatic performance
- Operates even when the site has low pressure
- Timed shower function
- Power and low flow indicators
- Phased shutdown
- Extended 1m riser rail
- Suitable for cold mains

20 selfsure

√ Tick to choose

**Design 1 Basin** 

## Our work

Please remember these photographs are taken by Plumbers, not professional photographers. The bathrooms are not dressed as they would be in a studio set. Although the photographs may not do our work justice, each bathroom has been totally transformed to the delight of our customers.

















### **Happy Customers:**

"Should have done it years ago, cant believe I've struggled on for so long" Mrs Ainslie, Birmingham

"It's a complete transformation"

Mrs Orbell, Birmingham

"The 2 Plumbers, Josh and Jake, were fantastic. They worked very hard, kept my home clean and did a great job" Mr Woolley, Salisbury

fall, it is really reassuring that getting in and out of the shower is safe and easy" Mrs Smith, Ramsgate

"After having such a bad

"Can't believe the job you've done, its absolutely brilliant." Mrs Headley, London.

"It has made my life so much easier plus my new wetroom is much easier to keep clean"

Mr D. Hopwood, Burnley

"Great service from start to end"

Mr & Mrs Hallam, Nottingham

"I would recommend you to anyone who is looking for a new bathroom, you were great"

Mrs Postle, Wakefield

" I'm so happy with my new bathroom. Its modern, stylish and makes my life so much easier" Mrs B Johnson, Bradford (she would say that she's the director's Mother!)





22 Selfsure 

# Warranty

# 10 year Manufacturer Warranty unless specified:

- Flooring
- ✓ Wall Panels
- ✓ Wet room formers
- ✓ Shower trays
- ✓ Brassware
- ✓ Shower Seats
- ✓ Grab rails
- ✓ Shower Screens
- ✓ Waste pumps 5 years
- ✓ Heated towel rails 5 years
- ✓ LED Light 5 years
- ✓ Sanitary ware 5 years
- ✓ Showers 3 years
- ✓ Fans 3 years
- ✓ Rubber seals or runners 2 years
- ✓ Workmanship 1 Year

### **The Small Print**

SelfSure expressly warrants the owner of a SelfSure bathroom that it will repair/replace the covered items, if the item fails due to a manufacturing defect during the warranty period expressed overleaf.

The work carried out by us in relation to the bathroom installation will also be covered for 12 months from the day installation is completed. Any problem with existing furniture, pipework, fixtures or fittings will not covered. This will be the sole responsibility of the customer. In such circumstances, SelfSure will be happy to attend and assess the problem. This service is chargeable and must be paid upfront. If the assessment reveals that the installation was the cause of the problem, the payment will be returned in full.

The warranty of the original purchaser can be transferred to the next owner. A purchase receipt will be required before warranty service is rendered. In case the aforementioned document is unavailable, the warranty will not be applicable.

#### **Exemptions**

This warranty will not apply to damage caused in the following cases:

- 1. Damage caused by improper care or use of your bathroom Any damage caused by a person using the facilities in any way, other than the everyday ordinary use for which they are intended.
- 2. External causes This warranty does not cover, and SelfSure hereby disclaims, all liability for damage caused by physical or chemical

abuse, acts of vandalism, damage from heat or uneven exposure to weather conditions, fire, flood, earthquakes, accident, war and acts of God.

- 3. Making Good/Finishing off part bathrooms- Where the work requested by the customer is for a part bathroom (this will be stated on the order form) there may be areas that need minor cosmetic work to be finished off. This is to be undertaken by the customer unless priced for and noted in the work schedule provided.
- 4. SelfSure's obligation is limited solely to repair or replace the products purchased, including reasonable and necessary labour charges when the claim is acceptable within the warranty terms.
- 5. No other expressed or implied warranties of merchantability or fitness for a particular purpose are made by this warranty except for those expressly provided herein. Under no circumstances shall SelfSure be liable for any loss or damage arising from the purchase, use or inability to use the product, or for any special, indirect, incidental or consequential damages.

#### Claims

To claim service under this warranty, please call **0800 169 9588** quoting your surname and postcode.

For Full Terms and Conditions see www.self-sure.co.uk





## Work Schedule

	Description	Size		Description	Size
Bath, Taps, Waste Complete			Extractor Fan		
Basin, Taps, Waste Complete			Floor Tiles - Non Slip		
Toilet- Std Height/ Raised Height**			Tile Floor		
Basin/Toilet/Both to be moved			Floor Preparation		
Basin/Toilet/Both Furniture			Plyboard Floor		
Shower – Electric/Gravity Fed			Wet Room - Waterproof Walls		
Shower Tray – Low Access			Wet Room - Waterproof Floor		
Shower/Waste/Both Pump			Wet Room - Fit Tuff Form		
Shower Screen/Cubicle/Curtains			Wet Room - Flooring		
Shower Room - Flooring			Pipework		
Lower ceiling and plasterboard			Skirting		
Plaster Walls/Ceiling/Both			Outside Soil Pipes		
Wall Panels (120cm x 250cm)			Grab Rails - toilet/shower/dry area/all		
Wall Preparation			Shower Seat - Wall/Std/Heavy Duty		
Wall Tiles			Accessories - Other		
Lights – LED/Spotlight			Skip		
Towel Radiator			Fusebox / Electrical work		

<sup>\*\*</sup> Cannot be used with fitted bathroom furniture

# FAQ's

#### How long does it take?

It depends on the job. If you see an advertisement stating that it can be done in one day they are referring to a ready-made bathroom pod which is not required by 99% of our Customers. We put 2 men full time on your job. They will not be called away to do other work.

A complete new bathroom or wet room normally takes 4 to 5 days. If we are just replacing a bath with a low access shower will take approximately 2 to 3 days.

#### How much space do I need for a wet room/ walk in shower?

Our design team can plan a wet room/shower room to fit into the smallest of spaces.

#### Can a wet room be installed on concrete floors?

Yes. Furthermore there are two alternative approaches. If it is not possible to chisel out enough of the concrete to accommodate the full depth of the drain - 75/80 mm - a base can be constructed from timber and plywood to provide a solid platform for the wet base. After that the build process is exactly the same as it is for wooden floors.

#### Can a wet room/walk in shower be safely installed on upper floors?

Yes. The key is attention to detail at each stage of the process and the right kind of waterproofing. We recommend you employ a specialist plumber, like ourselves, to do this work.

#### Will it be strong enough to take the weight of a wheelchair?

We use AKW Tuff Form trays which are made to withstand such pressure and can be tiled or covered with non-slip flooring.

#### Can underfloor heating be installed safely in wet room?

Yes.

#### How do I stop water flowing into the rest of the room?

A shower screen or heavy duty curtain fitted along the long side of the base resting on the tiles will prevent water from splashing or running into the rest of the room. They can be bought in a variety of sizes and designs from very simple clear glass screens to hinged versions, wall fixed or freestanding, etc

#### Do I need to waterproof outside the shower area?

No. Providing a shower screen is fitted to prevent the escape of water into the rest of the room, there is no need to waterproof outside the shower area. Waterproofing is needed on the shower walls (not all companies do this) and it is usual to extend waterproofing onto the floor immediately outside the entrance to the shower area (known as the drying area).

#### Can I spread the cost of my new bathroom?

Yes, we offer a number of low rate finance packages with various deposit options. There is no age cap and people who are retired or disabled can be approved.

#### How soon after I accept the quote will my new **Bathroom be installed?**

Once you have accepted the quote we will give you a week commencing date. Our Plumbers will arrive at a time agreed with you.

# Other products and services







**Divan Beds** 

**Adjustable Beds** 

**Mattresses** 

**Rise & Recline Chairs & Matching Furniture** 



**Mobility Scooters** 



**Walking Aids** 



**Stairlifts** 



**Personal Care And Comfort** 



Unit 3 The Gallery, Concept Court, Manvers, Wath upon Dearne, S63 5BD

Tel. 0800 169 9588 Email. sales@self-sure.co.uk

www.self-sure.co.uk